

OVAL SOLID STATE LAMP

PRELIMINARY SPEC



ATTENTION OBSERVE PRECAUTIONS FOR HANDLING **ELECTROSTATIC** DISCHARGE SENSITIVE **DEVICES**

Part Number: WP5603PBDL/SD/Z

BLUE

Features

- •OUTSTANDING MATERIAL EFFICIENCY.
- •RELIABLE AND RUGGED.
- •I.C. COMPATIBLE/LOW CURRENT CAPABILITY.
- •RoHS COMPLIANT.

Description

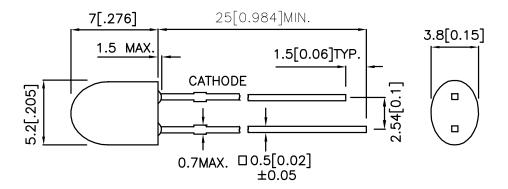
The Blue source color devices are made with InGaN Light Emitting Diode.

Static electricity and surge damage the LEDS.

It is recommended to use a wrist band or anti-electrostatic glove when handling the LEDs.

All devices, equipment and machinery must be electrically grounded.

Package Dimensions



Notes:

- 1. All dimensions are in millimeters (inches).
- 2. Tolerance is $\pm 0.25 (0.01\mbox{"})$ unless otherwise noted.
- Lead spacing is measured where the leads emerge from the package.
 Specifications are subject to change without notice.

SPEC NO: DSAH0990 **REV NO: V.1** DATE: DEC/29/2006 **PAGE: 1 OF 4** APPROVED: J. Lu CHECKED: Allen Liu **DRAWN: S.J.LIU** ERP: 1101019825

Kingbright

Selection Guide

Part No.	Dice	Lens Type	lv (mcd) [2] @ 20mA		Viewing Angle [1]
			Min. Typ.		201/2
WP5603PBDL/SD/Z	BLUE (InGaN)	BLUE SEMI DIFFUSED	650	1600	100°(H) 50°(V)

Notes:

- 1. θ 1/2 is the angle from optical centerline where the luminous intensity is 1/2 the optical centerline value. 2. Luminous Intensity/ Luminous Flux: +/-15%.

Electrical / Optical Characteristics at Ta=25°C

Symbol	Parameter	Device	Тур.	Max.	Units	Test Conditions
λpeak	Peak Wavelength	Blue	458		nm	IF=20mA
λD [1]	Dominant Wavelength	Blue	465		nm	IF=20mA
Δλ1/2	Spectral Line Half-width	Blue	22		nm	IF=20mA
С	Capacitance	Blue	110		pF	VF=0V;f=1MHz
VF [2]	Forward Voltage	Blue	3.2	3.7	V	IF=20mA
lr	Reverse Current	Blue		10	uA	VR = 5V

- Notes: 1. Wavelength: +/-1nm. 2. Forward Voltage: +/-0.1V.

Absolute Maximum Ratings at Ta=25°C

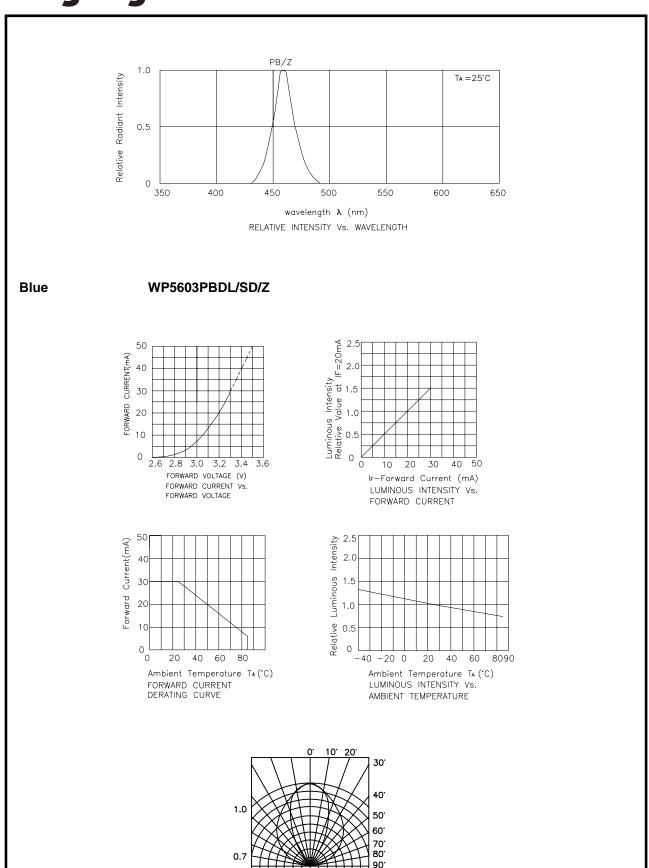
Parameter	Blue	Units			
Power dissipation	111	mW			
DC Forward Current	30	mA			
Peak Forward Current [1]	100	mA			
Reverse Voltage	5	V			
Operating / Storage Temperature	-40°C To +85°C				
Lead Solder Temperature [2]	rure [2] 260°C For 3 Seconds				
Lead Solder Temperature [3]	260°C For 5 Seconds				

Notes:

- 1. 1/10 Duty Cycle, 0.1ms Pulse Width.
- 2. 2mm below package base.
- 3. 5mm below package base.

SPEC NO: DSAH0990 **REV NO: V.1** DATE: DEC/29/2006 PAGE: 2 OF 4 APPROVED: J. Lu CHECKED: Allen Liu DRAWN: S.J.LIU ERP: 1101019825

Kingbright

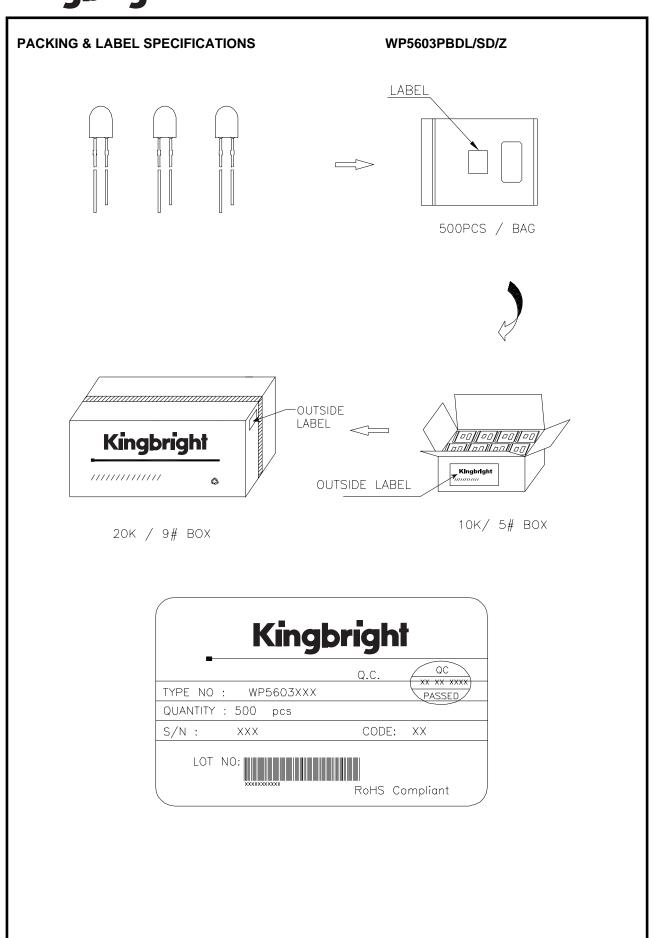


 SPEC NO: DSAH0990
 REV NO: V.1
 DATE: DEC/29/2006
 PAGE: 3 OF 4

 APPROVED: J. Lu
 CHECKED: Allen Liu
 DRAWN: S.J.LIU
 ERP: 1101019825

SPATIAL DISTRIBUTION

Kingbright



SPEC NO: DSAH0990 APPROVED: J. Lu REV NO: V.1 CHECKED: Allen Liu DATE: DEC/29/2006 DRAWN: S.J.LIU PAGE: 4 OF 4 ERP: 1101019825